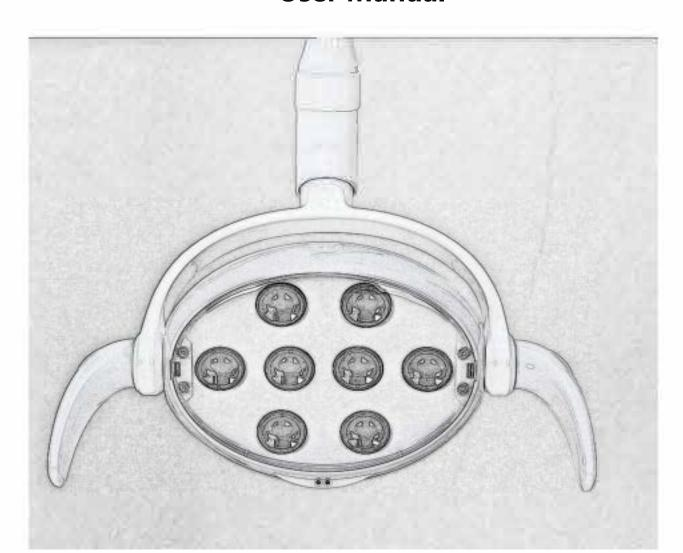
YUSENDENT® CX249-8 18W Dental Chair Led Light

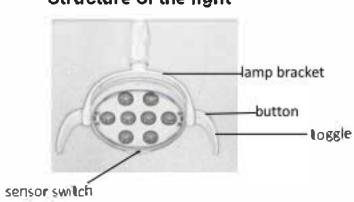
User Manual



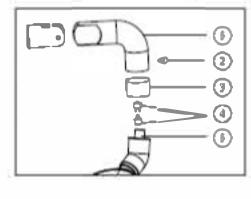
Scope

The operating lights used in the dental office and intended for illuminating the oral cavity of patients.

Structure of the light



Installation



① lamp arm ② screw ③ decoration cover Connector Sconnecting shaft installation method: Connect the lamp arm, decoration cover

and the connector according to the instruction picture.

Transportation and storage condition

Make sure the power source is AC12V-24V.

Working condition

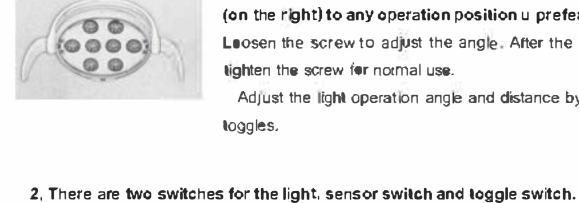
Working condition

| Temperature | 5-40°C | Temperature | -40-70℃ |
|-------------------------|-----------|----------------------|--------------------|
| Relative humidity | 30-75% | Relative humidity | -10-+100% |
| Atmospheric pressure | 70-106Kpa | Atmospheric pressure | 5 0-1 06Kpa |
| Techπical specification | | | |

Input voltage

| Illumination | 7000 lux -45000 lux | |
|-------------------|---------------------|--|
| Color temperature | 5000 K-6000K | |
| Net weight | 1450g | |
| Gross weight | 2250g | |

AC12V-24V



Loosen the screw to adjust the angle. After the adjustment, tighten the screw for normal use.

(on the right) to any operation position uprefer.

1, Adjust the angle of the toggle according to the picture

Adjust the light operation angle and distance by pulling the toggles.

- 2.1 Touch the toggle switch to turn on or turn of the light. 2.2 Skim the hand over the sensor switch at the bottom to turn on or turn off the light,
- (the sensor distance is 0-100mm)
- 3, Adjust the illumination of the dental operating LED light.

When the dental operating light is working, keep the hand under the sensor switch or press the toggle switch, the light will be into the illumination adjustment

mode and gradually increase to the maximum illumination or minimum illumination. When reaching the extremum, there is a sound to remind and stop for 3 seconds, the illumination will turn back. When the intensity is changing from the minimum to maximum, if u find the

illum nation u used last time will be memorized.

proper illumination, remove the hand. Next time turn on the lights, the

Maintenance & Attention

Clean via the 3-function sprayer or sof: cotton and wet tissue.

The toggle can be taken of and disinfected under the high temperature,

Notice: Don't use the caustic deaning solution or the rough cloth to clean or rub the light.